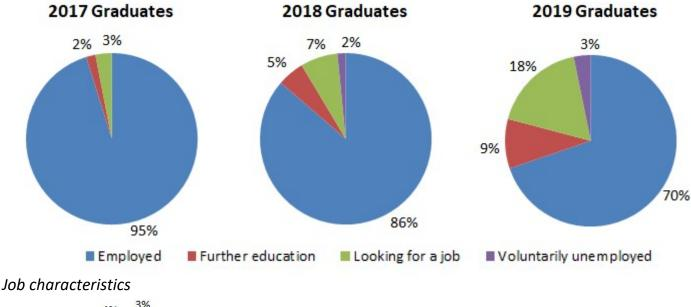
Engineer's degree graduates Classes 2017, 2018 & 2019

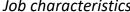
Contact: Observatoire de l'emploi – fabienne.maroille@agroparistech.fr

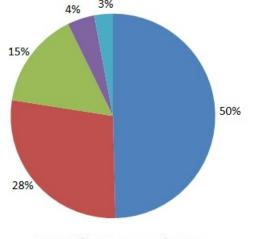
Profile of the interviewees

- Out of 1,153 graduates, 796 have answered the survey, which shows an average participation rate of 69 %.
- Among the interviewees, 64.9 % are women; women represent 64.1 % of the graduates.

Situation







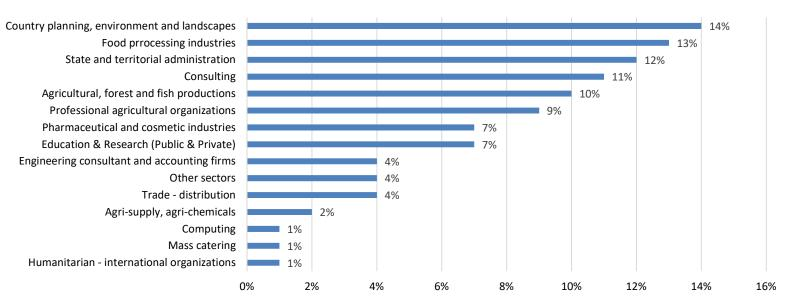
80% 70% 60% 50% 40% 30% Permanent contract 20% 10% ■ Fixed-term contract 0% ■ Civil Servant 2017 2018 2019 Graduates Graduates Graduates

2018 & 2019 Graduates

Contract signed before leaving school
\blacksquare Less than two months after looking for work
From 2 to less than 4 months
From 4 to less than 6 months
6 months or more

All classes	%
Paris Area	44%
Other French region	47%
Abroad	9%

Employment Sectors - Engineers - Classes 2017, 2018 & 2019



Salaries

Average Annual Gross Salaries by Sector - Classes 2017, 2018 & 2019



Averag Annual Gross Salaries by Function - Classes 2017, 2018 & 2019

